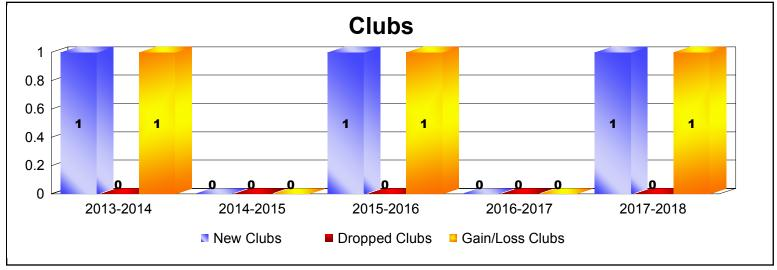
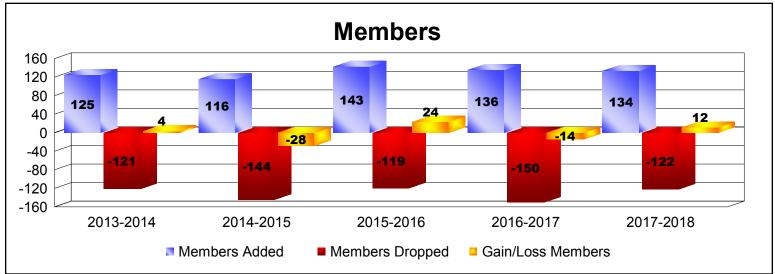
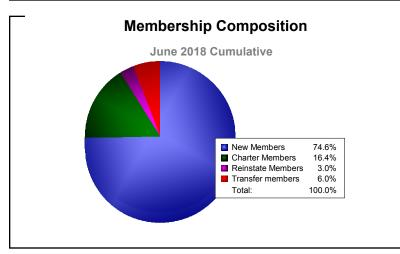
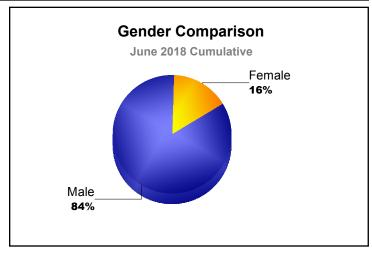
District 110BN As of June 2018 Cumulative

Year	New Clubs	Dropped Clubs	Gain/ Loss Clubs	New Members	Charter Members	Reinstate Members	Transfer Members	Total Member Added	Total Members Dropped	Gain/ Loss Members
2013-2014	1	0	1	98	22	4	1	125	-121	4
2014-2015	0	0	0	109	0	6	1	116	-144	-28
2015-2016	1	0	1	109	21	7	6	143	-119	24
2016-2017	0	0	0	129	0	3	4	136	-150	-14
2017-2018	1	0	1	100	22	4	8	134	-122	12
Average	1	0	1	109	13	5	4	131	-131	0









MBR0065 Page 1 of 1 8/27/2018 9:22:33AM